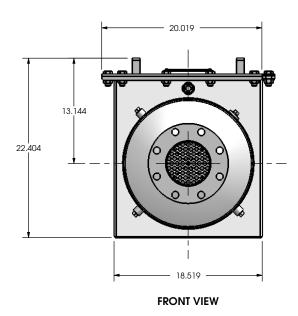
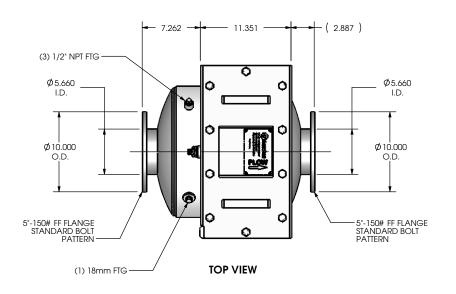
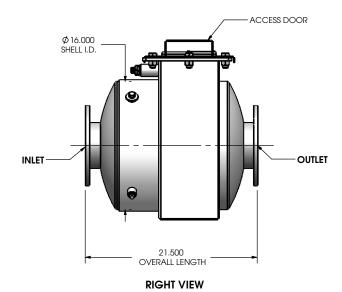


DIMETRIC VIEW







## NOTES:

- WEIGHT IS APPROXIMATE WITH (1) ELEMENT
- SINGLE ELEMENT HOUSING
- THIS EQUIPMENT SHALL BE SUPPORTED SUCH THAT NO MOMENTS OR FORCES ARE ON THE INLET AND OUTLET FLANGES

	DRAWN	DATE
	JU	8/8/2011
	ENGINEER	DATE
	-	-
	APPROVED	DATE
	-	-

## PROPRIETARY AND CONFIDENTIAL

THIS DRAWING CONTAINS PROPRIETARY INFORMATION WHICH IS TO BE HELD CONFIDENTIAL AND MAY NOT BE REPRODUCED OR DISCLOSED TO OTHERS WITHOUT THE PRIOR WRITTEN CONSENT OF EMERACHEM OR A DULY AUTHORIZED REPRESENTATIVE THEREOF.

(according to the control of the con	EmeraChem.

DRAWING CD-EC-1450-05-S-XX SD REV **0** 

CD-EC-1450-05-S-XX SALES DRAWING

WEIGHT: 133 lb APPROX. SCALE 1:12

1:12 SHEET 1 OF 1